









TNOA President Theme
"Get it Right the First Time"

1 3 5 5 ...

நினுப் பல்கணை நினுப் பல்கணை



10-12 February **2023**

MGM Conventional Centre Chennai



Annual Conference of the Tamilnadu Orthopaedic Association

"Update Knowledge, Upgrade Skill, Upscale Outcome"



Chennai

Chennai, on the Bay of Bengal in eastern India, is the capital of the state of Tamil Nadu. The city is home to Fort St. George, built in 1644 and now a museum showcasing the city's roots as a British military garrison and East India Company trading outpost, when it was called Madras. Religious sites include Kapaleeshwarar Temple, adorned with carved and painted gods, and St. Mary's, a 17th-century Anglican church





3 | 12-02-2023 | Sunday

Time	Hall A	Hall B	Hall C	Hall D
9:00AM - 10:15AM	TNOA Dr. P. Suryanarayan Gold Medal for Arthroplasty	Orthobiologics	Oncology	TNOA Prof. B. Radhakrishnan Gold Medal for Foot & Ankl
10:15AM - 11:15AM	Investment Options	Orthobiologics	Oncology	TNOA Prof. P. Dhanarajan Medal for Innovative or Adaptive Trauma Work
11:15AM 12:15PM	Artificial Intelligence In Orthopaedics	Pain Session	TNOA Prof. Mayilvahanan Natarajan Gold Medal for Orthopaedic Oncolo	э
12:15PM 1:00PM		TNOA KMC PG ORTH	10 QUIZ - FINALS	
1:00PM 2:00PM		VALEDICTORY	FUNCTION	







3 | 12-02-2023 | Sunday

Time	Hall E	Hall F	Hall G	Hall H
9:00AM TO 11:35AM	Free Paper – Infections 9.00-9.50 am	Free Paper Spine - 4 9.00AM-9.50 am	Meet the Master Robotic Arthroplasty 9.00-10.00am	Live Surgery Robotic Knee Arthroplasty 8.30-10.30am
3 SESSIONS	Free Paper - Women Ortho 9.55 AM-10.35 am	Free Paper - Trauma 15 9.55-10.35 am	Meet the Master - Arthroplasty 10.00-11.00am	
	Free Paper - Miscellaneous 2 10.45-11.35 am	Free Paper – Trauma 16 10.40- 11.30 am	Orthobiologics Workshop 11.00am-12.00pm	Surgical Video Demonstration 11.30-12.15pm
12:00PM - 1:00PM	TNOA KMC PG ORTHO QUIZ - FINALS			
1:00PM - 2:00PM	VALEDICTORY FUNCTION			







12-02-2023 **Sunday**

Hall A

TNOA DR. P. SURYANARAYAN GOLD MEDAL FOR ARTHROPLASTY

Chairpersons: Dr. Mukesh Mohan, Dr. Leo Joseph

(All presentations - 7 + 2mins)

	(All presentations - 7 + 2mins)	
9.00 AM – 9.09 AM	A comparison of outcomes of culture positive and culture negative acute knee prosthetic joint infection following debridement, antibiotics and implant retention (dair)	Dr. Soundar Rajan Ganga Hospital
9.09 AM – 9.18 AM	Functional and radiological outcome of protrusio acetabuli managed with total hip arthroplasty	Dr. Raj Kishore Tirunelveli Medical College
9.18 AM – 9.27 AM	Patient-reported outcome measures (prom) following robotic assisted total knee arthroplasty - a prospective study of 100 patients with early results (hand held semi-autonomous robotic-total knee arthroplasty)	Dr. Arul Prasanna A Ajri, Sims
9.27 AM – 9.36 AM	Results of arthroplasty with uncemented single wedge double tapered fully hydroxyapatite (ha) coated femoral component in elderly population	Dr. Harish Kumar Preethi Hospital
9.36 AM – 9.45 AM	Effect of osteophyte removal on extension and flexion gaps during tkr in varus knees: in vivo assessment using mako robotic system	Dr. K. Thirusenthil Aathipa Apollo Hospital, Greams Road
9.45 AM – 9.54 AM	90 day morbidity and mortality in patients undergoing bilateral simultaneous total knee replacement for osteoarthritis of knee using modified enhanced recovery after surgery protocol	Dr. Hariharan Dhamodhara K S Ortho Care, Singanallur, Coimbatore
9.54 AM – 10.03 AM	Knee-spine syndrome a prospective study to assess the association of spondylolisthesis and its outcome in patients undergoing total knee replacement	Dr. Sugumar Natarajan Ortho-One Hospital

Cont.....





1.00 PM - 2.00 PM

12-02-2023 **Sunday**

Hall A

Dr. Karthikovan Srikumar

	10.03AM – 10.12 AM	Conventional vs robotic arm assisted total hip arthroplasty - a radiological comparison of acetabular component	Dr. Karthikeyan Srikumar Amrita Institute Of Medical Sciences, Kochi
		INVESTMENT OPTIONS	
	10.15AM-10.55AM	How to multiply hard earned money the smart way - an evidence based approach	Dr. Kumaresh B S Madurai
	10.55 AM-11.15AM	Fixing financial fundamentals	Dr. Varun.R Madurai
	Orthopaedics 3.0	– Artificial Intelligence in Orthopaedic Surger Moderators: Dr Raja Bhaskar & Dr Vijay C	
	11:15 - 11:23 AM	Time & Tide wait for None: Why Embracing technologies is the norm in today's Orthopaedic Practice	Dr. Vijay C Bose Chennai
1	11:23 - 11:31 AM	More Dimensions : Better Understanding: Role of 3-D Printing in Simplifying Complex Orthopaedic Problems	Dr. Cheralathan Chennai
STATE OF STA	11:31 - 11:39 am	Age of the Robot: Does Robotic-Assisted Arthroplasty surgery offer extra benefits compared to conventional Jig-assisted Arthroplasty? – Surgeon's perspective	Dr. S Rajasekaran Coimbatore
	11:39 - 11:47 am	Simplification is the ultimate Sophistication: Apps and AI in better planning for Deformity correction surgery involving extremities	Dr. Subramanya Gandhi Chennai
	11:47 - 11:55 AM	Be cautious, not exuberant: Why it is advisable not to be the first one to embrace new technology	Dr. R Sivakumar Madurai
	11:55 – 12.15 PM	Panel Discussion - All Panelists will discuss com to implementation and use of AI in routine pract	
	12.15PM - 1.00 PM	TNOA KMC PG ORTHO QUIZ - FI	NALS

VALEDICTORY FUNCTION





12-02-2023 **Sunday**

Hall B

ORTHOBIOLOGICS & REGENERATIVE ORTHOPAEDICS

SESSION 1 - Basic Science Chairperson – Prof. Manish Khanna, Dr. Navaladi Shankar A Moderator – Dr Madhan Jeyaraman

9.00 AM - 9.08 AM	Antimicrobial effects of PRP and PRF	Dr. Naveen Jeyaraman Chennai
9.08 AM – 9.16 AM	Scaffold Loaded PRP in OA Knee	Dr. Lakshmi Naathan Chennai
9.16 AM – 9. 24 AM	Scaffolds in Bone defects	Dr. Arulkumar N Bhubaneswar
9.24 AM – 9.32 AM	PRP in Partial Rotator Cuff Tears	Dr. Saurabh Mathur Jaipur
9.32 AM – 9.40 AM	DCGI Approved Orthobiologics	Dr. Ravi V R Trichy
	SESSION 2 CLINICAL SCIENCE	

SESSION 2 – CLINICAL SCIENCE

Moderators: Dr. Bishnu Prasad Patro & Dr. Navaladi Shankar

9.40AM – 9.48AM	Considering Variables Before Attempting Cartilage Repair	Dr. Deepak Goyal Ahmedabad
9.48AM – 9.56AM	Autologous Minced Cartilage Reconstruction For Chondral Defects Of Knee Joint	Dr. Suman CPS Coimbatore
9.56AM – 10.04AM	Decision Making For Chondral Lesions Of Knee +	Dr. Rajat Jangir Jaipur
10.04AM-10.12AM	Bmac In Cartilage Repair	Dr. Clement Joseph Chennai
10.12AM – 10.20 AM	Orthobiologics In Rheumatology	Prof. Manish Khanna Lucknow





3 ≥ 3

12-02-2023 **Sunday**

Hall B

SESSION 3 – TRANSLATIONAL SCIENCE

Mo	Moderators : Prof. Manish Khanna & Dr. Ravi VR		
10.20AM -10.28AM	Nanofat In Cartilage Regeneration	Dr. Madhan Jeyaraman Chennai	
10.28AM-10.36AM	Cultured Osteoblast In Avascular Necrosis	Dr. Bishnu Prasad Patro Bhubaneswar	
10.36AM-10.44AM	Cartigrow In Chondral Defect	Dr. Navaladi Shankar A Chennai	
10.44AM-10.52AM	Orthobiologics In Sub-Chondral Lesions	Dr. Vetri Kumar M Chennai	
10.52AM-11.00 AM	Regenerative Principles In Delayed And Non Union Of Fractures	Dr. Packkyarathinam R P Chennai	

PAIN SESSION

Chairpei	rsons : Prof. A. Pandiaselvan, Prof. R.	Balachandran
11.00AM-11.10 AM	Analgesic ladder	Dr. Arulselvan V Coimbatore
11.10AM-11.20 AM	Role of interventions in chronic pain an overview	Dr. S.S.Sukumar Chennai
11.20AM –11.30AM	Interventional pain procedures in cervical spine	Dr. Karthic Natarajan Chennai
11.30AM-11.40AM	Interventional Pain procedures in Lumbar Spine - Nerve root, Facet, Sacro Iliac joint injections	Dr. M. Gurumoorthy Chidambaram
11.40 AM-11.50AM	Ultrasound guided Shoulder pain procedures	Dr. Vanmathy V Chennai
11.50AM-12.00PM	"Quality of Life after Spinal Cord Injury" - Rehabilitation Essentials - An Overview	Dr. R. Karthikeyan Chennai
12.15 PM – 1.00 PM	TNOA KMC PG ORTHO QUIZ - FINALS	
1.00 PM - 2.00 PM	VALEDICTORY FUNCTION	



"Update Knowledge, Upgrade Skill, Upscale Outcome"

12-02-2023 Sunday

Hall C

ONCOLOGY

9.00AM - 10.00AM

Panel discussion on Osteosarcoma

Presenter:

Dr. Rajabhaskar

Panelists:

Dr. Adesegun Abudu Prof. Ashish Gulia **Prof. TK Titus** Dr. Anand Raja Dr. Vishnu

Prof. Sundar

10.00 AM-11.00AM Panel Discussion on Recent Advances

Presenter:

Dr. Anand Raja Panelists:

Dr. Adesegun Abudu Prof. Ashish Gulia **Prof. TK Titus** Dr. Vishnu Dr. Rajabhaskar

Prof. Sundar

Chairpersons: Prof. C. Kamalanathan, Prof. K. Velmurugan

11.00AM-11.15PM

MEET THE MASTERS

Physeal preserving resections and short fixation Endoprosthetic Replacements in Children

Dr. Adesegun Abudu Birmingham, UK

11.15AM-11.30AM

MEET THE MASTERS

Biological Reconstruction after Tumor Resections

Prof. Ashish Gulia Mumbai





12-02-2023 **Sunday**

Hall C

TNOA Prof. MAYILVAHANAN NATARAJAN GOLD MEDAL FOR ORTHOPAEDIC ONCOLOGY

Chairpersons: Dr. P Balakrishnan, Major Prof. Kamalanathan

(All Presentations - 7 + 2mins)

11.30AM – 11.39AM Giant cell tumors and allografting: a case Dr. Vinith Nirmal Rai Sundarraj series Madras Medical College 11.39AM – 11.48AM Survival outcomes chondrosarcoma in Dr. Vishnu Ramanujan **Apollo Hospitals** south indian patients Clinical spectrum of presentation in bessel-11.48AM - 11.57AM Dr. Sathish Kumar hagen disease " case series Thangamani Stanley Medical College 11.57AM - 12.06PM Bony neoplasms of the hand and wrist- a Dr. Santosh Philip Virathan 15 year tertiary care experience. CMC, Vellore

12.15PM - 1.00PM

TNOA KMC PG ORTHO QUIZ - FINALS

1.00PM - 2.00PM

VALEDICTORY FUNCTION



12-02-2023 **Sunday**

Hall D

TNOA Prof. B. RADHAKRISHNAN GOLD MEDAL FOR FOOT & ANKLE

Chairpersons: Prof. M. Antony Vimal Raj, Dr. S Muthuraman

(All Presentations - 7 + 2mins)

9.00 AM – 9.09 AM	Neglected and large defect of extensor hallucis longus tendon injuries reconstructed by double looping with extensor digitorum longus an improvised surgical method	Prof. Makesh Ram Sriraghavan Thoothukudi Medical College
9.09 AM – 9.18 AM	Functional and radiological outcomes following arthroscopic microfracture for osteochondral lesions of the talus	Dr. Terence Dsouza Ganga Medical Centre
9.18 AM – 9.27 AM	Anatomical foot print of insertion of achilles tendon on calcaneal tuberosity in south indian population-a cadaveric study	Dr. Anjana Pillai Coimbatore Medical College and Hospital
9.27 AM – 9.36 AM	Scarf osteotomy for correction of moderate and severe hallux valgus- is it effective?	Dr. Dakshinamurthy Sunderamoorthy Scunthorpe General Hospital, UK
9.36 AM – 9.45 AM	A saviour technique of vertical tibiocalcaneal pin fixation in specific ankle injuries	Dr. Vijaya Anand S Rex Ortho Hospital





§3

12-02-2023 **Sunday**

Hall D

TNOA Prof. P. DHANARAJAN MEDAL FOR INNOVATIVE or ADAPTIVE TRAUMA WORK

Chairpersons: Prof. A Suresh Kumar, Dr. P T Saravanan

(All presentations - 7 + 2mins)

10.00 AM – 10.09 AM	A simple technique to locate the nail tip in a buried interlocking nail	Dr. Mugundhan MS Coimbatore Medical College
10.09 AM – 10.18 AM	Mini fragment plate augmentation- a novel middle ground in enigmatic comminuted olecranon fractures	Dr. Mohamed Sameer SRMC
10.18 AM – 10.27 AM	Anterograde removal of broken intramedullary nails : a new simple technique	Dr. V.J Senthil GVN Riverside Hospital, Trichy
10.27 AM – 10.36 AM	An innovation to address the anterior pelvic ring disruptions	Dr. Ramesh Perumal Ganga Hospital
10.36 AM – 10.45 AM	Innovative cementless stem fixation for bipolar hemiarthroplasty for unstable trochanteric fractures	Dr. Sankaralingam Pandian Meenakshi Medical College Hospital
10.45 AM – 10.54 AM	Innovative use of fracture table closed reduction technique for all fractures (upper and lower limb)	Dr. Muthu Kumar GDHQ Kumbakonam
12.15PM – 1.00PM	TNOA KMC PG ORTHO QUIZ - FINALS	
1.00PM - 2.00PM	VALEDICTORY FUNCTION	



12-02-2023 **Sunday**

Hall E Free Paper

		Day – 3 Hall E	
		Infections (9.00AM-9.50AM)	
		Chairpersons - Dr. Saravanakumar Kadirvelu, Dr. Ezhilmaran,	
S.No	Time	Title	Name
1	9.00AM-	Fungal Spondylodiscitis in Non immunocompromised Patient	Dr Vignesh Mathialagan
	9.05AM		
2	9.05AM-	One bone forearm a salvage procedure	Dr Bhalodiya Milap
	9.10AM		Mahendrabhai
3	9.10AM-	Functional outcome of infected non-union of tibial shaft fracture treated	Dr Partheeswar S
	9.15AM	with 2 stage Masquelet technique	
4	9.15AM-	Functional outcome of non-union of infected tibia treated by limb	Dr Anand S
	9.20AM	reconstruction system	
5	9.20AM-	A rare case of rheumatoid tenosynovitis with unilateral R.A. Mimicking	Dr Prashanth N
	9.25AM	tuberculosis tenosynovitis	
6	9.25AM-	Treatment of musculoskeletal infections and non " union of femoral	Dr Mohammed Asrar
	9.30AM	fracture using antibiotic coated cement nail !!!	
7	9.30AM-	The Outcome of Multidrug Resistant Gram-negative Bacterial Infection in	Dr Christo Jeyaraj
	9.35AM	Open Long Bone Fractures of the Lower Limb.	
8	9.35AM-	Incidence and predictors of Surgical Site infection in Closed fracture	Dr Jay Thaker
	9.40AM	fixation	
9	9.40AM-	A case series of potts spine with neurological deficit managed by early	Dr Aravind
1	9.45AM	surgical decompression	
10	9.45AM-	The custom made antibiotic coated rods for management of diaphyseal	Dr Selvaraj Velusamy
	9.50AM	osteomyelitis " our experience	

		Day – 3 Hall E	
		Women Ortho (9.55AM-10.35AM)	
		Chairpersons - Prof. Kanthimathi B, Prof. Dhanalakshmi	
S.No	Time	Title	Name
1	9.55AM- 10.00AM	Spine fractures in ankylosing spondylitis patients analysis of fracture pattern, clinical and radiological outcome	Dr Sreya P S
2	10.00AM- 10.05AM	Feasibility of minimally invasive discectomy using tubular retractors in calcified discs	Dr Mirunaalini Thangavelan
3	10.05AM- 10.10AM	Effectiveness of injection teriparatide in osteoporotic intertrochanteric fracture union	Dr Divya R Pillai
4	10.10AM- 10.15AM	Critical retrospective and prospective radiological evaluation of proximal femur fractures treated with proximal femoral nailing	Dr Jayaoviya Natarajan
5	10.15AM- 10.20AM	Total knee replacement surgery- is tourniquet required ?	Dr Anu Varshni Vaithiyanathan
6	10.20AM- 10.25AM	Avascular necrosis of hip in post covid-19 patients	Dr Akshaya lakshmi
7	10.25AM- 10.30AM	Re-revision ACLR – Lessons learned and outcomes in our case series	Dr Samundeeswari Saseendar
8	10.30AM- 10.35AM	Outcome determinants and surgical algorithm for Coronal Shear Fractures of the Distal Humerus	Dr Nagashree Vasudeva





8 8 8

12-02-2023 **Sunday**

Hall E&F Free Paper

		Day – 3 Hall E	
		Miscellaneous – 2 (10.45AM-11.35AM)	
		Chairpersons - Dr. Easwarakumar, Dr. Aravindan K	
S.No	Time	Title	Name
1	10.45AM- 10.50AM	Automated Implant Identification using 2D Templates	Dr Tanvi Purwar
2	10.50AM- 10.55AM	Review of Advanced Deep Learning Techniques for Implant Identification	Dr Ramanathan A
3	10.55AM- 11.00AM	Femoro-acetabular impingement cam lession in young athletes.	Dr Bharath A
4	11.00AM- 11.05AM	Sacral Dysmorphism In Indian Population : Anatomic Determinants and Safe Surgical Angle Implications for Iliosacral Screw Fixation	Dr Surendran G
5	11.05AM- 11.10AM	Specific muscle group analysis to understand Myosteatosis and Sarcopenia in paravertebral muscles: MRI pixel based study	Dr SreeRamalingam Rathinavelu
6	11.10AM- 11.15AM	Role of bone turnover marker and ultrasound in predicting fracture healing	Dr Prabaharan Chinnarası
7	11.15AM- 11.20AM	Retrograde Nailing of Femur with Trigen Sureshot	Dr Dharunraj Venkatasubbu
8	11.20AM- 11.25AM	To study the functional and radiological outcome of femoral neck system in younger population with fracture neck of femur.	Dr Arun Chandran
9	11.25AM- 11.30AM	Second Generation Bodhiorthobot - Computer Vision (BOB - CV) for reduction in radiation exposure in orthopedic surgery	Dr Aghilavendan Paramasivam
10	11.30AM- 11.35AM	Anatomical determinants of sacral dismorphis, it incidence in Southern- Eastern Costal Region of India and its implications for Safe Iliosacral screw placements	Dr Tathagath Tiwary

	Day – 3 Hall F				
		Chairpersons - Dr. V. Jvaghar Jill, Dr. Aju Bosco			
S.No	Time	Title	Name		
1	9.00AM- 9.05AM	A case series of cervical spine fracture and dislocations treated with anterior cervical corpectomy and fusion - our experiences	Dr Kesava Perumal		
2	9.05AM- 9.10AM	Neglected bifacetal dislocation with incomplete neurological deficit- 360* stabilization done (both anterior and posterior fixation) -a case series	Dr Mythreya Rangan		
3	9.10AM- 9.15AM	Functional and radiological outcome of of long segment fixation in thoracolumbar burst fractures	Dr Bavithiran Marisamy		
4	9.15AM- 9.20AM	Functional radiological outcome of surgical management thoraco lumbar spine fractures	Dr Afsal Sathar		
5	9.20AM- 9.25AM	A short term follow-up of radiological outcome of patients treated for fractures at the thoracolumbar junction with short segment fixation	Dr Jonath Samuel Christopher		
6	9.25AM- 9.30AM	A prospective study on functional and radiological outcome of unstable thoracolumbar spine fractures treated with short segment pedicle screw fixation	Dr Sivaselvasekaran S		
7	9.30AM- 9.35AM	A study on pedicle screw position in patients who have undergone posterior stabilisation of dorsal & lumbar spine using Xray and CT imaging	Dr Hafis K A		
8	9.35AM- 9.40AM	Diagnostic Reliability of Computed Tomography in Predicting Posterior Ligamentous Complex Injury in Traumatic Lower Lumbar Fracture	Dr Karthik Ramachandran		
9	9.40AM- 9.45AM	Dural injury following elective spine Surgery " A prospective analysis of risk factors, management and complications	Dr Guna Pratheep		
10	9.45AM- 9.50AM	Treatment of post -traumatic rigid kyphosis by innovative modified transforaminal interbody fusion technique	Dr Vishnu Prasath		



12-02-2023 **Sunday**

Hall F Free Paper

	Day – 3 Hall F		
		Trauma – 15 (9.55AM-10.35AM)	
		Chairpersons - Prof. Makesh Ram, Prof. Kingsly P.,	
S.No	Time	Title	Name
1	9.55AM-	Functional and radiological outcomes of augmentation plating/ redo	Dr Siva Kannan
	10.00AM	plating in implant failure status-non union	
2	10.00AM-	Consistent Protocol Based Management of Humerus Shaft Nonunion:	Dr Kavinkumar Vembanan
	10.05AM	An analysis of 100 cases	
3	10.05AM-	Management of delayed neck of femur fracture with cancellous screw	Dr Mohanram Rajendran
	10.10AM	fixation and fibula strut graft	
4	10.10AM-	Outcomes of tibiotalocalcaneal nail arthrodesis for distal tibia	Dr Chandrasekaran G
	10.15AM	nonunions-A retrospective study	
5	10.15AM-	Complex tibial fracture non unions management with ilizarov fixator	Dr Narendar Dasaraju
	10.20AM		
6	10.20AM-	Comparison between preoperative and postoperative functional	Dr Jithin James
	10.25AM	status in neglected malunited bothbone forearm fractures after	
		osteoclasis and plate osteosynthesis	
7	10.25AM-	Managemnt of distal tibia nonunion with tibifibular bone grafting	Dr Sabarinath M
	10.30AM		0.0
8	10.30AM-	Application of the Illizarov technique for Fibrous Ankylosis of Knee	Dr Satish Ramaswamy
	10.35AM	joint with Fixed Flexion Deformity following Post TB Sequelae	Giridharan

		Trauma – 16 (10.40AM-11.30AM)			
		Chairpersons - Dr. A. Guru Prasath, Dr. Sandeep Nema			
S.No	Time	Title	Name		
1	10.40AM- 10.45AM	Functional outcomes following vertical wiring for inferior pole patella fractures	Dr Solomon Navamani		
2	10.45AM- 10.50AM	Analysis of outcome of non-metallic fixation of patella fracture using high resistance suture materials	Dr Mohamed Riyas		
3	10.50AM- 10.55AM	Efficacy of sonography as a modality for monitoring fracture union	Dr Rayeez Ahmed		
4	10.55AM- 11.00AM	Preoperative planning and outcome of periarticular fractures around the knee joint using 3D printed models	Dr Aravinthan Ramesh Chandran		
5	11.00AM- 11.05AM	Role of fibular osteotomy in achieving tibial union	Dr Senthil Velan		
6	11.05AM- 11.10AM	Predicting drop in haemoglobin following hip fracture surgeries for adequate blood reservation and recovery optimisation.	Dr Sai Deiv Ramkumar M		
7_	11.10AM- 11.15AM	Prospective study of functional outcome of stiff elbow treated with elbow arthrolysis surgery.	Dr Gokulraj G		
8	11.15AM- 11.20AM	Validation of the Madura coding system- Mechano-anatomical directed unified radiological analysis - A Biomechanical and radiological coding system for postoperative fixation of long bones	Dr Aravind Ravichandran		
9	11.20AM- 11.25AM	Functional and radiological outcome of teriparatide injection in delayed union of diaphyseal fractures of long bones	Dr Vibin T		
10	11.25AM- 11.30AM	The functional outcome of distal fibula fractures managed with anatomical locking compression plate	Dr Pinku Sangma		





12-02-2023 **Sunday**

Hall G&H

MEET THE MASTER AND WORKSHOP Hall - G

10:00AM - 11:00 AM Meet the master (Arthroplasty) Dr. Vijay C.Bose

Orthobiologics workshop Dr. Navaladi Shankar 11:00AM - 12:00 PM Dr. Madhan Jayaraman

12:00 PM - 1:00 PM MRCS/FRCS Mock Class Dr. Rishi Dhir UK

LIVE SURGERY

Hall - H

10:00 AM - 12:00 PM Robotic knee Arthroplasty

Apollo Hospitals

Dr. Madan Mohan Reddy Dr. Arun Kannan Dr. Karthik

11:30 AM - 12:15 PM Surgical video demonstration

SIMS

Dr. Vijay C Bose





Annual Conference of the Tamilnadu Orthopaedic Association

"Update Knowledge, Upgrade Skill, Upscale Outcome"

12-02-2023 **Sunday**

POSTER

TNOA Dr. Vidyashankar Best Poster Medal (Arthroplasty)

S.No	Title	Name
1	Ceramic head fracture with Trunionosis : a case report and current literature review	Dr Avinash Gorkal
2	Multi staged revision procedure requiring extended trochanteric osteotomy and allograft in a complex total hip replacement with proximal cup migration into the iliac bone with infected prosthesis and acetabular bone defect.	Dr Venktesh U
3	Allograft augmented total hip hemiarthroplasty in a secondary Protrusio Acetabuli - midterm outcome analysis	Dr Vignesh Siva Anand
4	Complex primary total hip arthroplasty - a case report	Dr Sulthan Mohamed Ibrahim
5	Clinical outcome of Total knee arthroplasty in neuropathic joint	Dr Soundar Rajan
6	Emerging problem "avascular necrosis in post covid patients - a case series	Dr Anandsrinivas Sowlee
7	Latarjet procedure for anterior shoulder instability	Dr Venkat Ramanan. J
8	Neglected posterior dislocation of shoulder- management-a case report	Dr Poovarasan Krishnamoorthy
9	Complex total hip arthroplasty with subtrochanteric shortening osteotomy and high hip centre in a patient with high riding hip secondary to childhood septic arthritis - a case report	Dr Kalaivanan Kanniyan
10	Post-acetabular wall fracture with arthritis & posterior acetabular defect-our way of management	Dr Lalit Chellappa Karpenter
11	Massive haemorrhagic blisters following bilateral total knee replacement- a rare case report	Dr Dhinesh N L
12	Autonomic denervation dermatitis (ADD) following total knee arthroplasty- a case series	Dr Ravi Vemuru
13	Hinged total knee replacement for various indications: case series	Dr Vinothkumar Kumar
14	Effectiveness of a sub trochanteric corrective osteotomy in postponing arthroplasty in an ankylosed hip: a case report with long term follow-up	Dr Ram Gautham Ganesar
15	Elective acute knee arthroplasty in selective tibial plateau fracture: a case report	Dr Sitsabesan Chokkalingam
16	A case of total hip replacement in spondyloepiphyseal dysplasia with bilateral hip osteoarthritis	Dr T.Harish Kumar
17	Fate of allograft in revision total hip arthroplasty for protrusion acetabulum	Dr Arun Mozhi
18	An emergency hip revision in young adult -a rare case report	Dr Sugumar Natarajan
19	Case report of ochronotic arthropathy knee and its management	Dr Harish Kumar Dhanasekaran
20	A rare case of simple bone cyst in proximal humerus in skeletally matured patient	Dr Thirumalai G



12-02-2023 **Sunday**

POSTER

TNOA Erode Ortho Club Poster Medal

S.No	Title	Name
1	Ipsilateral proximal humeral fracture, humeral shaft fracture with shoulder subluxation- a rare injury-Case report	Dr Satheesh Kumar R
2		Due f Malarah Dawa Guina ah asan
2	Prevention of lateral condyle prominence after correction of post traumatic	Prof Makesh Ram Sriraghavan
	cubitus varus deformity by modified step cut osteotomy in middle	
	adolescent age group	
3	Osteochondroma of distal fibula causing pressure effects on tibia and syndesmotic disruption	Dr J. Alex Moses
4	Functional outcome of tumour resection and reconstruction with	Dr Deepak Sankar
	endoprosthesis in osteosarcoma cases around knee	
5	Ochronosis with fracture neck of femur - a case report	Dr Arun John Paul
6	Management of Osteonecrosis of Femoral Head by Core decompression	Dr Khailash Gajendran
ŭ	augmented with fibular strut graft and Bone Marrow Aspirate Concentrate	or manasir sajemaran
	(BMAC) Injection -Stem cell therapy - Our Experience	
7	A rare presentation of pott's disease with epidural abscess mimicking	Dr Akilan S S
,	metastasis	DI AKIIGII 3 3
8	Lisfranc fracture dislocation - A case Report And Current Management	Dr Rupesh Kanna
	Guidelines	A ACTOR OF
9	A case of TB spine- long term follow-up	Dr Adolph Geo
10	A rare case report of skipped multifocal extensive spinal tuberculosis	Dr Aravind Radhakrishnan
11	Burkholderia pseudomallei "An unusual cause of bilateral knee septic arthritis"	Dr Karthick Vaiyapuri
12	Rare case of septic sequelae genu valgum management - outcome analysis	Dr Vignesh Siva Anand
13	Non-Epiphyseal Location of Osteochondroma Involving the Right Ring Finger in a Four-Year-Old Child	Dr Santosh Philip Virathan
14	A Case Report of Aneurysmal Bone Cyst of Spine (D9, D10) treated by	Dr Kathiravan Jaishankar
2511	Tumour Excision and Posterior Stabilisation	
15	A case report of recurrent giant cell tumor of distal tibia-management	Dr Sathish Chandrasekaran
16	Cervical Extension Osteotomy for Fixed Flexion Deformity of Cervical Spine -	Dr Shaheer Shahul Hameed
10	A Case report	Di Silaneer Silanui Flameeu
17	A case of rare tumour of the Acetabulum and it's management.	Dr Karthik Shanmugam.V
18	Tuberculous sub acromian and sub deltoid bursitis with rice grain bodies - A	Dr Praveen Vairamuthu
40	rare case report	5 H
19	Pronator quadratus haemangioma - case report	Dr Naveen Jeyaraman
20	Correction of adolescent idiopathic severe scoliosis with the management of	Dr Arulkumar
	spondylolisthesis (sciatic list) by single-level posterior fusion: A novel	Nallakumarasamy
-	technique for deformity correction.	0
21	Virtual Fracture Clinic model in India - A Boon or a Bane?	Dr Madhan Jeyaraman
22	Pathological fracture of Shaft of humerus: secondary metastasis of prostatic	Dr Anbarasu D
+	adenocarcinoma - A case report	+
23	Does low profile dorsal locking plating for dorsally displaced distal radius	Dr Imran A
	fracture achieves good outcome and patient reported outcome? A study of 150 cases.	
24	Successful salvage of a severely mangled lower limb injury with extruded	Dr Dhanil Charly
24	knee joint by Ortho-plastic approach: A case report	Di Dilailii Cilaily



12-02-2023 **Sunday**

	25	Management of pathological shaft of femur fracture in fibrous dysplasia - a case report	Dr Akash Narayan
	26	Open sub-trochanteric femur fracture: An extremely rare case report of 4 patients	Dr Sayyadshadab Shahidali Jafri
	27	Congenital pseudoarthrosis of tibia treated using ilizarov frame	Dr Aakash Kannauh
	28	Osteofibrous Dysplasia of Proximal Humerus: An Unusual Presentation of a Rare Lesion	Dr Owais Ahmed
	29	Tuberculus septic arthritis elbow -A rare case report	Dr Naveen M
	30	Primary fixation of a proximal humerus fracture using the novel minimally invasive reduction and osteosynthesis system (miros) technique	Dr Pravin Hariharan
	31	Bilateral luxatio erecta femoris	Dr Nareshkumar Pandiyan
	32	A case of Acute single stage arthroscopic reconstruction of multi ligament knee injury using confluent tunnel technique	Dr Prabhakaran Ak
	33	A case study of Distal Tibia GCT managed by Tumour resection and double strut fibula ankle arthrodesis	Dr Sankar Nath
	34	Complex pelvic-acetabular fractures-A Case series	Dr Sriman Narayan
	35	Functional outcome of posterior decompression of giant cell tumour of the spine	Dr John Fernando G
	36	A rare presentation of acute leukemia in children	Dr Sahal Abdulla Ct
	37	Complex scapular fractures treated with open reduction and plate fixation - case series	Dr Sajith Sylan
	38	A rare case of sacral schwannoma	Dr Akshay J Kumar
	39	Functional outcome of giant cell tumour of distal femur and proximal tibia managed by extended curettage and zoledronic acid and structural support with fibular cortical strut graft	Dr Shrivisshnu Balasubramanian
1	40	A Case Report of Tuberculosis of the Knee Managed by Knee Arthrodesis using Ilizarov Fixator	Dr Bhavya Mathur
	41	A rare pattern of tarsal bone dislocation- Naviculo-cuneiform and Calcaneocuboid Fracture dislocation	Dr Anjana Pillai
	42	Management of a case of distal tibia non-union with intramedullary fibular strut graft and LRS	Dr Ebin Jose
	43	A rare case of osteosarcoma at the shaft of femur	Dr Derbby L
	44	Deformity correction of Bilateral Genu valgus in a adolescent girl by osteotomy and fixation	Dr Aravind Ravichandran
	45	Management of critically ill open book pelvis fracture with infected above knee amputation stump	Dr Nishant Saurabh
	46	Management of Skeletal Deformity in a Case of Homocystinuria	Dr Packkyarathinam R.P.
_	47	Chondroblastoma of proximal humerus - case study and review.	Dr Aravindhaa Ramasamy Giridharan
	48	Humerus shaft fracture treated by allograft	Dr Manikandan Narayanan
	49	Outcome of type 4 pipkin fracture femur head with herbert screw fixation and fracture anterior column of acetabulum with lag screw-our experience	Dr Shadham Hussain
	50	A Case Report of Capitellum Fracture Treated using Herbert Screw Fixation	Dr Syed Nihal . A
	51	A case of bilateral charcot ankle managed by retrograde transcalcaneal nailing	Dr Hafis K A
	52	A rare case of anterior elbow dislocation	Dr Murugeshkumar Palanisamy
	-		The state of the s





12-02-2023 **Sunday**

	53	Neglected volar rim fracture with carpal subluxation - a novel technique (modified hairpin loop technique)	Dr Moulidharan Ravi
	54	Radiological Predictors of Spinal Cord Injury in Cervicothoracic Translational Injury	Dr Karthik Ramachandran
	55	Arthroscopic salvage technique for intraoperative vertical split coracoid graft fractures in Latarjet surgery for recurrent shoulder dislocation- case report	Dr Pramod Mohan
	56	Complex Distal Femur Fracture with Multiligament Knee Instability: A case report.	Dr Prahalad Kumar Singhi
	57	Proximal Radius GCT treated with En-bloc resection, Radial head replacement and Allografting	Dr Vinith Nirmal Raj Sundarraj
	58	A rare case report of S1-S2 Sacrolisthesis - Management and Associated special Issues	Dr Sreeramalingam Rathinavelu
	59	A Case report of Recurrent GCT Calcaneum managed by wide resection and calcaneal endoprosthesis	Dr Suriyan Jeyasuresh
	60	Vacuum-assisted closure in deep surgical site infection following spinal instrumentation: a single centre study	Dr Guna Pratheep
	61	A rare case of aseptic atrophic non-union with segmental bone defect of both bones forearm in an adult with multiple metabolic disorders	Dr Ajay Gowtham
	62	Giant Cell Tumour Around Knee Managed by Curettage and Zoledronic Acid with Structural Support by Fibula Cortical Struts	Dr Bavithiran Marisamy
	63	Giant cell tumour distal ulna: En bloc resection and stabilisation - A case report	Dr Dhamodharan Selvadurai
4	64	Management of pathological lesions of proximal humerus by fibula strut graft	Dr Mohanram Rajendran
	65	Irreducible isolated posterolateral elbow dislocation - a case report	Dr Aravindan B
	66	Factors Influencing the Yield of Progenitor Cells in Bone Marrow Aspiration Concentrate - Retrospective Analysis of 63 patients	Dr Sathish Muthu
	67	Patella Locking plate as a salvage for failed tension band wiring of patella fracture	Dr Arul Prasanna A
	68	Neglected Locked Patella in multi-ligamentous knee injury - A rare case	Dr Ramalingam
		report	Ragavanandam
	69	Medial end of clavicle osteochondroma- a rare case report.	Dr Raj Kishore
	70	Osteoid osteomas of spine - how we managed? (Report of 3 cases)	Dr Ganesh Kumar
	71	Tubercular epidural abscess at cervicothoracic junction - A rare entity	Dr B Vishnu Vardhan
	72	Management of a non-union neck of femur fracture Pauwels type III with	Dr Raj Kumar
	460	shepherd crook deformity by valgus osteotomy and DHS	
7	73	A novel surgical technique for the treatment of traumatic instability of the carpometacarpal joint of the thumb: combined dorsal-volar ligament reconstruction with flexor carpi radialis slip	Dr Sanjana Nandakumar
	74	Discovertebral lesion in a patient with Ankylosing Spondylitis: A Case Report	Dr Abhinav Chandra Sekhar Kolachala
	75	Does A Flexor Tendon Graft In Secondary Reconstructions In Children Show Progressive Flexion Contracture Of Fingers With Growth - A 14 Year Follow- up Report	Dr Thiyagarajan Ts
	₄ 76	A case of talus fracture treated with Herbert screw fixation	Dr Rajabharathi Uthirakumar
	77	Total Knee Arthoplasty by using sandwich technique in neglected non-union of Hoffa's fracture: a case report and review of literature	Dr Yuvarajan Palanisamy
	ACCUSATION.		Value of the second sec



12-02-2023 **Sunday**

78	Uncommon location of a common tumour-a case report of complex osteochondroma of the cervical spine	Dr Niren Dalvey Raj T
79	Reconstruction of femoral head in a neglected Pipkin Type-IV fracture of young adult -Our experience	Dr Sugumar Natarajan
80	Management of bone loss in proximal humerus using PHILOS and medial fibular allograft	Dr Roy Wilson Armstrong Bilavendraraj
81	Successful Early Non-Operative Management of Congenital Knee Dislocation	Dr Gurudevan Theerthamalai
82	Correlation between EBP entrapment test and ultrasound wrist findings in patients with dequervain's tenosynovitis	Dr Gokul Kumar
83	A case report of fibrous dysplasia with fracture proximal femur	Dr VINOTH KUMAR K
84	Management of acute scaphoid fractures: updated review	Dr Dinesh Babu Lakshmanan
85	Condylar Bone loss in open fractures around the knee - Different techniques of management	Dr Gopi Kumarasamy
86	Management of 14 cm extruded tibial diaphyseal bone failed re- implantation & bone transport - a case report	Dr Gokulvishnu Jegadeesan
87	Posterior cruciate ligament (PCL) peel off injuries in fracture scenarios - challenging to diagnose & rewarding if repaired early	Dr Muthu Kishore M
88	latrogenic complication in management of open fracture dislocation of elbow in 14-year-old child	Dr Harish .M
89	Functional outcome of surgical management of fracture neck of femur in post residual paralytic polio limb	Dr Manojkumar Venkatachalapathy
90	A case report of osteochondroma in ventral scapula- management and review of literature	Dr Balamurugan M
91	Sequalae of neglected Erb's palsy-a case report	Dr Arun Anilkumar
92	Management of aneurysmal bone cyst of spine	Dr Vishwanth Parthasarathy
93	Case report of ochronosis of skeletal system and its management	Dr Abinav Annamalai
94	Feasibility and effectiveness of 3D printed patient specific spine models in the management of congenital spinal deformities - Our Experience	Dr Aju Bosco
95	Management of an undiagnosed case of haemophilia presenting with multiple fractures- a case report in known healthy patient	Dr Ankit Verma
96	Rehabilitation of a patient with chronic osteomyelitis of the right calcaneum after total calcanectomy	Dr Dineshram Devakumar





Annual Conference of the Tamilnadu Orthopaedic Association
"Update Knowledge, Upgrade Skill, Upscale Outcome"

8 3

12-02-2023 **Sunday**

POSTER

Free Posters

	Tiec i osters	
S.No	Title	Name
1	Rice bodies in juvenile rheumatoid arthritis -case report	Dr Manikandan K
2	Stage 3 Idiopathic AVN of Femur Treated by Core Decompression, Bone Grafting and Autologous Bone Marrow Implantation: A Case Report	Dr Vijay Raghav Kanakam
3	A case report of Tuberculosis of elbow in a rheumatoid arthritis patient	Dr Surya S
4	A case report of post operated osteomyelitis of left tibia treated with antibiotic impregnated and cement coated rush nail.	Dr Yash Pandey
5	Hybrid ACL reconstruction in skeletally immature athlete-a case report	Dr Chetendra Prasad Gali
6	A complex case of a segmental and comminuted fracture of shaft of	Dr Anirudh Reddy P M
Ĭ	femur with ipsilateral neck of femur fracture and associated patellar fracture	
7	A case report of patellar tendon repair with suture anchor fixation using double row locking Krackow stitches	Dr Aswin Sundar R
8	A case report of acute single stage reconstruction of multi ligament knee injuries using the ligament advanced reinforcement system	Dr Prabhakaran AK
9	A case report on closed neck of talus fracture with triple dislocation of talus	Dr Navaneethakrishnan R
10	Rare case of Forearm Deformity	Dr Vinodh Kumar Rajadurai
11	A rare case of post traumatic complete quadriceps tear managed with open quadriceps repair	Dr Salman S
12	Tuberculosis of both hips treated by hemiarthroplasty: a case report	Dr Aswin Vijay
13	A Human Cadaveric Study Comparing Four Suture Techniques [Baseball, Kessler, Bunnel, Un has Noval Technique] On 2-0 Prolene for Load Failure and Gap Formation	Dr Mervin Rosario
14	Correction of Forearm Deformity by Corrective Radial Osteotomy and Ulnar Lengthening by Distraction Osteogenesis in Hereditary Multiple Osteochondromatosis-a case report	Dr Abdul Muhaimin T
15	A rare presentation of gouty arthritis in an advanced CKD stage 5 patient treated surgically	Dr KC Kannan
16	Paediatric Lumbar Disc Herniation presenting as pseudo flexion deformity of the Hip and Knee: A case report	Dr Anandanarayan Muruganandam
17	A rare case of aneurysmal bone cyst of distal ulna in 8-year-old child	Dr Hari Haran
18	A rare case of phalangeal giant cell tumour	Dr Santhosh Kumar
19	Functional outcome of total femur replacement in osteosarcoma femur	Dr Krishnamoorthi Chinnasamy
20	An unusual case of a giant cell tumour in the distal tibia	Dr Harish S
21	A rare case of osteochondroma	Dr Jithin James
22	Diagnosis of Chondromyxoid Fibroma - A Pathological Puzzle	Dr Anandanarayan
	† 144	Muruganandam
23	A unique case of spindle cell carcinoma in popliteal region treated with wide local excision with right lateral genicular perforator propeller flap	Dr Arjun Krishnan



12-02-2023 **Sunday**

25	To evaluate the result of intralesional steroid injection as the treatment method in a case of simple bone cyst.	Dr SP Sedhupathi
26	Management of fibrous dysplasia in proximal femur	Dr B. S. Arun Varan
27	Primary aneurysmal bone cyst of talus- a rare case	Dr Pinku Sangma
28	Staged treatment of proximal femoral osteomyelitis in skeletally	Dr Stephen Bush P
	immature patient with debridement, antibiotic - laden cement spacer and bone graft substitute - A CASE REPORT	AA
29	Concomitant staphylococcus aureus and burkholderia pseudomallei infection causing multifocal osteomyelitis in an uncontrolled diabetic host.	Dr Abhijeeth S
30	Hydatid cyst of forearm with impending compartment syndrome: An unusual presentation in a rare location	Dr Bhavya Salvi
31	Tuberculous of Elbow Joint - Case Report	Dr Raghul V R
32	Infected non-union of neck of femur	Dr Gunasekar T
33	The efficacy of stand-alone cage constructs in patients surgically treated for Degenerative Cervical Myelopathy	Dr Justin John
34	Transarticular screw fixation and sublaminar wiring for odontoid	Dr Karthikeyan RM
	fracture	
35	Isolated C3 potts spine -A rare case report	Dr Sathish A
36	A case study of bone grafting and Herbert screw fixation for avascular necrosis and fracture of scaphoid using volar approach	Misab Bin Muhammad
37	Type 3 monteggia fracture-dislocation with radial nerve injury in adults- case report of 2 cases	Dr Subramanian Ramasamy
38	Torg syndrome - a rare disorder - case report	Dr V S Subramaniyan
39	Transepiphyseal Separation of Distal Humerus in a Neonate - A case Report	Dr V S Subramaniyan
40	Modified Dunn procedure for Acute on Chronic slip - A case report	Dr E.S.Karthi Keyan
41	Crroled Deformity due to Brittle bone disease gets a Solution	Dr Shylendra Babu P G
42	Long term outcome of vascularised fibular graft for paediatric large bone defects	Dr Gutta Charith
43	Non-union neck of femur in pediatric hip- a case report	Dr Mithun Athiraj
44	A Case of Communited Proximal Humerus fracture with Osteoporotic Degeneration treated Reverse Shoulder	Dr Akilan S S
45	Percutaneous ilio- sacral screw fixation of the posterior pelvic ring	Dr Najeshwar Raveendran
46	A case of implant failure in neck of femur fracture managed by valgus subtrochanteric osteotomy- case report	Dr Sivaselvasekaran S
47	Medial Humeral Condyle Fracture Incarcerated into the Elbow Joint in an Adolescent Patient with Ulnar Nerve Palsy	Dr Aravinth Vairavan T Vairavan
48	Management of complex non-union tibia with LRS fixator	Dr .Pradeeswaran. P
49	Staged treatment of polytrauma - a case report.	Dr Daniel Jey Janeson J
	A misdiagnosed case of subtrochanteric femur fracture managed with	Dr Vijaya Raghavan
50	proximal femur nail	7,7



12-02-2023 **Sunday**

	52	A Case Report-A Simple Technique for the Positioning of a Patient with	Dr Naveen Kumar M
		an above Knee Amputation for an Ipsilateral Extracapsular Hip Fracture	
	=0	Fixation	2 2 1 1 2 1 1
	53	A case of Xanthoma of bilateral tendoachiles reconstructed with fascia lata graft	Dr Balaji Sambandam
	54	Neglected CTEV treated by jess fixator application- a case report	Dr Silambuselvan P
	55	Management of neglected peroneal tendon dislocation of iatrogenic etiology: A case report	Dr Arulkumar Nallakumarasamy
	56	Ledderhose disease	Dr Anandu Ramanan
	57	Neglected Isolated fracture dislocation of anatomical neck of humerus – A Rare Report with its Management and literature review	Dr Bhuvanesh R
	58	Remnant Preservation and tensioning of Native ACL in Anterior Cruciate Ligament reconstruction technique	Dr Srijan Roychowdhury
	59	A case report of comminuted Intertrochanteric fracture of femur treated with long stem bipolar hemiarthroplasty and tension band wiring of greater trochanter	Dr Suriya Kulothungan
	60	The role and assessment of the outcome of arthroplasty in patients with alkaptonuria -a prospective observational study	Dr Aliyas Yeldo
MeWILL I	61	Functional and radiological outcomes in using a cemented or an uncemented femoral stem in bipolar hemiarthroplasty surgeries of the hip in elderly patients	Dr Thejus Thomas Abraham
ñ	62	A Rare case of Two stage Revision for Infected Total knee arthroplasty	Dr Kesava Perumal
S	63	Girdle stone arthroplasty for infected bipolar hemi arthroplasty of hip	Dr Raamji M
Ħ	64	Non-specific cause of hip pain - A rare case report	Dr N.R. Sutharsen
1	65	GCT of calcaneum	Dr Varun Roheet
	66	Giant cell tumor of trapezium - a case report	Dr Gowthaman Siva
	67	Retrospective and prospective study of functional outcomes of fasciotomy and split thickness skin grafting in ankle and foot compartment syndrome	Dr Suhas S Shetty
17	68	A case of chronic acromioclavicular joint dislocation treated with anatomical reconstruction of acromioclavicular and coracoclavicular ligaments – a case report.	Dr.Rohit
	69	Surgical outcome of Kidner's procedure in symptomatic accessory navicular bone - Case series	Dr Vibin T
	70	A case of intra dural extra medullary lesion treated surgically by laminectomy and excision	Dr Selvaraj Pandian
P.	71	Biportal endoscopic discectomy	Dr Santhoshkumar Sivasubramani
	72	Rare case of capillary hemangioma of iliac bone - A case report	Dr Gopal Samy
	73	Management of neglected peroneal tendon dislocation of iatrogenic etiology: A case report	Dr Arulkumar Nallakumarasamy
	74	An uncommon tumour in an unusual site - a case report	Dr Jayaoviya Natarajan
	75	Delayed presentation of rare case of tuberculosis of shoulder case report	Dr Kishore Mohan
	76	Congenital vertical talus	Dr Moses Paul
1	TO BOT		





12-02-2023 **Sunday**

	77	Global fixation of cervical spine injuries	Dr Onkar Pujari
	78	A case of Failed core decompression and fibular grafting in bilateral	Dr Ganesh P
		AVN	
	79	A interesting case of perilunate dislocation with scaphoid waist fracture	Dr Perumal Selvam
	80	Neglected posterior dislocation of hip - our experience	Dr Rizwan Ahamed
	81	Slipped capital femoral epiphysis	Dr Nalluri Akhil
	82	Non-union shaft of humerus fracture treated with fibular strut autograft	Dr Manikandan Narayanan
		and cancellous autograft with plate osteosynthesis	
	83	An interesting case of tb elbow	Dr Jaiganesh Ravi
	84	A case of knee arthrodesis	Dr W Lokman
	85	A case slipped capital femoral epiphysis	Dr Pugazhenthi G
	86	Outcome of capitellum fracture managed with headless screw fixation-	Dr Prawinkumar S M
		a case report	
	87	Giant cell tumour	Dr Madhu Kumar
4	88	Terrible triad of elbow	Dr Jes Marshal Pradap
			Prabaharan
	89	Non-Union Talar Neck fracture managed with Blair fusion	Dr Ashwin Aj
	90	A Rare case of Osteofibrous Dysplasia	Dr Mohammed Haroon Y
	91	Giant cell tumor of Left Proximal fibula a case report	Dr Suresh Duraisamy
	92	Outcome of distal humerus fracture managed with bicolumnar plating-	Dr Anand S
S		a case report	
	93	Our experience with combined arthroscopic ACL reconstruction with modified Lamiere extraarticular tenodesis for Anterior cruciate ligament	Dr Vidyaprakash Rajendran
		and Anterolateral ligament injury of the knee	Najeriurari
	94	Rare Case of Chondroblastoma of Talus and its Management - A case	Dr Aravind Manoj
	3 111	Report	722
	95	Deformity correction of bilateral genu valgum: our experience	Dr William Reang
	96	Giant cell tumor of tendon sheath wrist - case report	Dr Arun Raja C J
	97	Case report ,äì congenital tibial hemimelia	Dr Pagadala Vivek
4	98	Giant cell tumour of proximal phalanx of middle finger	Dr A.Harris Roshan
	99	Osteochondral lesions of the talus - A case report	Dr Srinivasan Mohan
	100	Ewing's sarcoma	Dr Goutham K
	101	Osteochondroma in Scapula: A rare case report	Prof Palanivel Agoram
	102	Clinical Outcome by Application of Femoral Neck System in a case of	Dr Satish Ramaswamy
١		Femoral Neck Fracture in Adults	Giridharan
a a	103	Outcome analysis of osteoarticular tuberculosis at rare sites in peadiatric age group	Dr Vinith Kumar
	104	Paediatric hand compartment syndrome without radiological	Dr Arun Kumar Elavarasu
	+	abnormalities-a case report	+
	105	Modified Dunn Procedure for Slipped Capital Femoral Epiphysis in a 14-	Dr Ragul N
		year male child	
	106	Avascular Necrosis post COVID -19	Dr Akshaya Lakshmi.D
	107	Functional outcome of conversion of failed hemiarthroplasty to total hip arthroplasty	Dr Binesh SL
_			A CONTRACTOR OF THE PARTY OF TH





§3

12-02-2023 **Sunday**

108	Functional outcome of uncemented total hip arthroplasty for ankylosed hip	Dr Kattu Bava N
109	Scaphoid Fracture Treated by Axial Loading and Compression Fixation	Dr Mohamed Syed Moosa
110	(ALCF Technique) by percutaneous K-wire Staged reconstruction of infective non-union with limb shortening in both bone fracture forearm using fibula strut graft	Dr Saravanan.J Jagadeesan
111	Management of non-union of femoral neck in an obese child with precontoured paediatric DHS plate - A case report	Dr Boopathi Raja Subramanian
112	Dual mobility THR	Dr Bala Krishnan
113	An interesting case of cervical spine trauma	Dr Praveen Kumar
114	Management of PCL avulsion fractures using cannulated screws	Dr Sabarisan Natarajan
115	Damage control orthopaedics - A lifesaving procedure	Dr Gokul Natarajan
116	Management of Total femoral reconstruction with custom prosthesis for osteosarcoma	Dr Udhaya Kumar
117	Subtrochanteric valgus osteotomy in developmental coxa vara	Dr S Sathish Kumar
118	One-stage correction of neglected developmental dysplasia of the hip by open reduction and Dega osteotomy and femoral shortening	Dr Vignesh E
119	Functional outcome of percutaneous endoscopic transforaminal discectomy and foraminoplasty for failed back surgical syndrome-a case series	Dr Dwaraganath Kandavel
120	Management of triple deformity of knee joint- a case report	Dr Sargunan Bala
121	A case of b/l hallus valgus treated with modified chevron corrective osteotomy with lateral soft tissue release right side	Dr Sharon Jeyaselvan P
122	Distal femur Conventional Osteoblastic High-Grade Osteosarcoma treated with Limb salvage procedure - A case report	Dr Bose Subramani
123	Pseudo winging of Scapula -A Rare indication for excision in Hereditary multiple Exostosis.	Dr Hariharan Rengasamy
124	Femoroacetabular impingement - cam lession in young athletes.	Dr Bharath A
125	A rare presentation of giant cell tumor treated by curettage with bone cement	Dr Ruthira Kumar M
126	Total hip arthroplasty augmented with bone grafting in complex infected acetabular fracture with heterotropic ossification-our experience	Dr Velarasan Velmurugan
127	Morphological variations of Extensor hallucis longus, course of its tendons and identification of new band types.	Dr Sarath Chandran M S
128	Prospective Study of Functional and Radiological Outcome of Neck of Femur Managed By Biplanar Dual Support Technique	Dr Vishnuanand Elumalai
129	Deformity correction in neglected CTEV	Dr Ranjithkumar R
130	Our experience in the management of a case with Thompson and Epstein type V dislocation	Dr Pravin Kumar
131	Trigger wrist: a rare case report	Dr Nagarjun Ghatti
132	Surgical reconstruction of excised 1st metatarsal bone with GCT in a staged manner	Dr Naveen Venkidusamy
133	Chronic nonbacterial osteomyelitis	Dr Raam Mohan S
		Tellerint //






12-02-2023 **Sunday**

11 0000

	247 - 445 - 7 1	
134	Management of Congenital Talipes Equino Varus (CTEV) by Ponseti Casting Technique in Neonates	Dr Arunkumar M S
135	Functional outcome of PFN versus DHS management for intertrochanteric fractures of hip	Dr Alphin k Samuel
136	A rare case of osteochondroma in iliac bone	Dr Nawin Suriya Arunachalam
137	Pathological fracture shaft of femur in a patient with pituitary tumour- A case report	Dr Akash Manivannan
138	Case report of a Proximal femur Ewings sarcoma in skeletally immature patient - a Novel procedure preserving the hip joint.	Dr Vishnu Priya
139	Our experience with Titanium Elastic Nail System in managing epidural Steroid Injection in the Management of Patients with Subacute or Chronic Low Back Ache with Radiculopathy due to Herniated Disc/Disc bulge	Dr Nithi Arutselvan
140	Cases of scapula fracture managed by plate osteosynthesis	Dr Karthikeyan M
141	A case of mid substance patellar tendon rupture treated with primary repair with krackows suture and tension relieving wire- a case report	Dr Pragadesh Chakravarthy
142	Comparison between conservative and surgical management of 5th metacarpal fracture	Dr Vijay Kr
143	Percutaneous kirschner wire fixation of displaced colles fracture	Dr Jayaranjithsagar Chandrasekaran
144	Solitary enchondroma of first metacarpalrare case report	Dr Krishnamoorthy Devaraj
145	Abductor Evaluation and functional outcome after hemiarthroplasty and Total hip arthroplasty with modified hardinge approach for fracture neck of femur fractures and secondary Osteoarthritis	Dr Quinston Wilson
146	Radiological and Functional outcome of Sprengel deformity correction by Mear's procedure	Dr Navaneethan D S
147	An unusual presentation of ewings sarcoma with type 1 neurofibromatosis- a case report	Dr Sabaridas S
148	Use of minimally invasive cerclage wiring for displaced major fragments of femoral shaft fractures after intramedullary nailing promotes bone union and a functional outcome	Dr Hariharan M
149	A debilitating compound foot injury managed with multi-staged limb reconstruction using Ghois algorithm	Dr Silambarasi Nagasamy
150	Influencing factor which increases the survival of elderly patients those operated for hip fracture and overview	Dr Umamaheswaran Subramaniyan
151	Functional and radiological outcome of distal radius fracture fixed with percutaneous k wire fixation by 5 pin technique: a prospective study	Dr. Pradeep Kumar






























Sponsor's























